

Quilt is 491/2" x 591/2".

Fabric Requirements


Prints: 1 Jelly Roll*	(32860JR)
Background: 1 Jelly Roll (9900 98JR)	
Binding: 1/2 yard	(32862 25)
Backing: 31/2 yards (pieced horizonally)	
*Jelly Roll = 40-2 ¹ /2" x width of fabric strips	

Featured fabric is Mixed Bag by Studio M for Moda



M O D A F A B R I C S . C O M WEB32860 — Suggested Retail \$6.00





MixED BAG by STUDIM moda

Quilt is 49¹/₂" x 59¹/₂".

MixED BAG ^{by}STUDIM

Quilt is 49¹/₂" x 59¹/₂".

Binding

6-2¹/2" x width of fabric strips

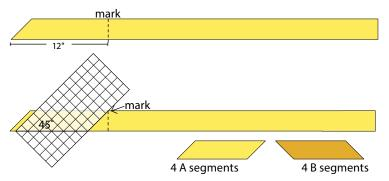
Sew the 6 strips end to end to make the binding.

Construction Use 1/4" seams and press in the direction of the arrows.

 (A) Layer 2-2¹/₂" x width of fabric print strips wrong sides together. Align the ruler 45° line to the bottom edge, close to the beginning of the strips and cut.



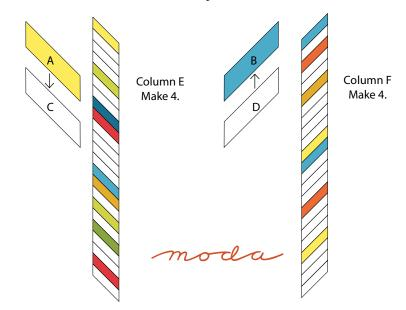
(B) Measure 12" from the point as shown, mark the top edge. Align the ruler 45° line to the bottom edge and the side of the ruler to the mark on the top edge, cut. Cut 4 segments from the layered strips.




- (C) Repeat steps A and B to cut C and D segments from 2 background strips.
- (D) Cut a total of 92 assorted A and B print segments and a total of 92 assorted C and D background segments.



2 (A) Join a total of 23 assorted A and C segments, to make column E. Press seams down. Make 4. Join a total of 23 of B and D segments, to make column F. Press seams up. Make 4.



(B) Join the 4 E and 4 F columns as shown, matching the seams. Trim the top and bottom of the quilt top. Layer, quilt and bind.



ss strips befor



Quilt is 491/2" x 591/2".